

Sorption of Cs, I and actinides in concrete systems

B Allard University of Linköping, Linköping L Eliasson S Höglund Chalmers University of Technology, Göteborg K Andersson Studsvik Energiteknik AB, Nyköping

Sweden 1984-09-25

SVENSK KÄRNBRÄNSLEHANTERING AB

Swedish Nuclear Fuel and Waste Management Co MAILING ADDRESS: SKB, Box 5864 S-102 48 Stockholm, Sweden Telephone: 08-67 95 40 SORPTION OF Cs, I AND ACTINIDES IN CONCRETE SYSTEMS

B Allard Department of Water in Environment and Society University of Linköping Linköping, Sweden

L Eliasson S Höglund Department of Nuclear Chemistry Chalmers University of Technology Göteborg, Sweden

K Andersson Studsvik Energiteknik AB Nyköping, Sweden 1984-09-25

This report concerns a study which was conducted for SKB. The conclusions and viewpoints presented in the report are those of the author(s) and do not necessarily coincide with those of the client.

A list of other reports published in this series during 1984 is attached at the end of this report. Information on KBS technical reports from 1977-1978 (TR 121), 1979 (TR 79-28), 1980 (TR 80-26), 1981 (TR 81-17), 1982 (TR 82-28) and 1983 TR 83-77) is available through SKB.

SORPTION OF Cs, I AND ACTINIDES IN CONCRETE SYSTEMS

B. Allard,^a L. Eliasson, S. Höglund and K. Andersson^b

Department of Nuclear Chemistry Chalmers University of Technology S-412 96 Göteborg, Sweden

1984-09-25

 ^a Present address: Department of Water in Environment and Society, University of Linköping, S-581 83 Linköping, Sweden.
 ^b Present address: Studsvik Energiteknik AB, S-611 82 Nyköping, Sweden.

ABSTRACT

Samples of seven different concretes were prepared (Standard Portland cement of two kinds; sulphate resistant, blast furnace slag, high alumina, fly ash and silica cements) and the corresponding pore waters were analyzed. Batch-wise distribution studies were performed in the various concrete/pore water systems, as well as for three old concrete samples from a hydro power station dam (more than 60 years old), for the elements Cs, I, Th, U, Np, Pu and Am at trace concentration levels.

Generally the sorption of Cs was low, and somewhat higher for I. All the actinides, including U and Np in their hexa- and pentavalent states, respectively, were strongly sorbed on the cement phase.

CONTENTS

1.	INTRODUCTION	1
2.	CONCRETE SYSTEMS	2
	2.1. Concrete chemistry	2
	2.2. Cement composition	2
	2.3. Pore water composition	4
	2.4. Organic agents	6
3.	EXPERIMENTAL	9
	3.1. Radionuclides	9
	3.2. Sorption measurements	9
4.	RESULTS	11
5.	DISCUSSION AND CONCLUSIONS	21
	5.1. Processes in the concrete	21
	5.2. Processes in the concrete-groundwater interphase	26
6.	ACKNOWLEDGEMENTS	28
7.	REFERENCES	28

SUMMARY

Samples of 7 different concretes (Standard Portland cement of two types, sulphate resistant cement, blast furnace slag cement, high alumina cement, fly ash cement and silica cement) were prepared, and the pore waters were analyzed in the concretes, after storing the samples under water for a minimum of 14 months. Three samples from old concrete constructions (hydro power station dams) were collected and characterized with respect to the pore water composition.

Batch-wise distribution studies were performed for the elements Cs, I, Th, U, Np, Pu and Am at trace concentration levels, using crushed concrete (stored under water for a minimum of 12 months) as solid sorbents and with artificial pore waters as aqueous phases.

Generally the sorption of cesium was lower (by 1-2 orders of magnitude in terms of the distribution coefficients) than in a rock system (high salinity and low exchange capacity in the cement phase).

For iodine, a considerably higher sorption was observed on concrete than on most rock systems, possibly due to a partial oxidation to IO_3^- at high pH under oxic conditions.

The sorption of americium (trivalent) and thorium (tetravalent) was similar in concrete and rock systems.

For neptunium (pentavalent) and uranium (hexavalent) the distribution coefficients were much higher in concrete than in most rocks (by 1-2 orders of magnitude). This could illustrate the role of carbonates in natural waters that normally dominate the solution chemistry of actinides in their higher oxidation states (forming anionic low-sorbing species).

Plutonium, which possibly could be oxidized to the hexavalent state at pore water pH, had a sorption similar to that of Th(IV), but also within the upper range of sorption data for U(VI). The differences between the various concretes were generally minor in terms of their sorbing capacity. Most important parameters affecting the sorption were the time (increased sorption with time during several months in most systems) and pH (decreasing sorption with increasing pH in the penta- and hexavalent actinide systems). The addition of TBP or ethanol amine (2 weight % with respect to the amount of concrete) had no significant effect on the sorption of the actinides.

.

1. INTRODUCTION

Concrete is a possible conditioning, encapsulation and over-pack material in connection with long-term storage of radioactive waste, particularly low and medium level wastes (1, 2). Low and medium level waste consist mainly of the following categories:

o waste from normal nuclear reactor operations (operational waste)

- o waste from fuel reprocessing other than the high-level waste (reprocessing waste)
- waste from decommissioning of nuclear reactors (decommissioning waste)

Operational waste contains ion exchange resins, various concentrates and solids, as well as technological waste. The dominating radionuclides in this waste are activation products (e.g. 60 Co), some fission products (e.g. 90 Sr, 137 Cs) and minor quantities of actinides (e.g. 239,240 Pu, 241,243 Am). Many of these waste categories will be incorporated in concrete.

Reprocessing waste could contain ion exchange resins, as well as precipitates, degradation products, diluents etc. from the solvent extraction processes and also various kinds of technological waste. Important radionuclides in this waste are activation products (e.g. 14 C, 60 Co), some fission products (90 Sr, 99 Tc, 129 I, 137 Cs and others) and substantial quantities of actinides (235,236,238 U, 237 Np, $^{238-242}$ Pu, 241,243 Am). Concrete, as well as bitumen, are possible conditioning materials for these waste categories.

Decommissioning waste, which will contain activation products $({}^{14}C, {}^{60}Co, {}^{59,63}Ni$ and others) as well as minor amounts of fission products and actinides, will largely be incorporated in concrete.

The release of radionuclides in concrete waste forms or in waste categories that have been encapsulated in concrete will largely be diffusion controlled, as long as the concrete is intact. The nuclide transport will be highly affected by the chemical conditions in the concrete (pore water composition, cement and ballast composition) as well as by the chemical retardation (sorption) of the radionuclides when contacting the solid cement matrix. The actinides may dominate the biological hazards from these wastes already after some 10^3-10^4 years and onwards.

Studies of the sorption of I and Cs as well as the actinides Th, U, Np, Pu and Am on various types of concrete under representative pore water conditions are described in this report.

2. CONCRETE SYSTEMS

2.1. Concrete chemistry

Concrete can be described as a porous solid with waterfilled pores. The solid consists mainly of two parts (3,4):

- o a continuous phase; the cement paste
- o a particle phase; aggregates added to the cement, usually 65-75 % of the total volume.

The aggregates are completely surrounded by the continuous cement paste matrix.

Portland cement, largely made from lime, quartz sand and clay, can be described as a mixture of essentially

tricalcium silicate, 3CaO.SiO ₂	45-65	%
dicalcium silicate, 2CaO.SiO ₂	10-30	%
tricalcium aluminate, 3CaO.Al ₂ O ₃	5-15	%
tetracalcium aluminate ferrite, 4CaO.Al ₂ O ₃ .Fe ₂ O ₃	5-12	%
gypsum, CaSO ₄	< 5	%

By the reaction with water a formation of a continuous solid phase occurs, which contains hydrates such as

calcium silicate hydrate, (1.5-2)CaO.SiO₂.(1-2)H₂O calcium hydroxide, Ca(OH)₂ calcium aluminate hydrate 4CaO.Al₂O₃.13H₂O and others.

(A detailed description of cement chemistry, etc., is given in ref $\underline{3}$).

2.2. Cement composition

In this study seven different cement pastes were prepared:
o Standard Portland cement (SPP); from Cementa AB, Slite, Sweden

- Portland cement, CPA 55 (FPP); a French product, provided by SKBF/KBS, Stockholm, Sweden
- o Sulphate resistent cement (SRP); from Cementa AB, Slite, Sweden
- Blastfurnace slag cement (MP); a mixture of Standard Portland cement and blastfurnace slag (mainly consisting of calcium silicate), from Cementa AB, Slite, Sweden
- High alumina cement, Secar 80 (ALP); from Lafarge Fondu International, provided by Titan AB, Upplands Väsby, Sweden
- Fly ash cement (FAP); prepared from Standard Portland cement with addition of 30 % fly ash
- Silica cement, Densit (SIP); prepared from Standard Portland cement with addition of 20 % silica fume and 3.2 % naphtalene.
 The chemical compositions of the cement pastes are given in Table 1

```
and 2 (5).
```

```
Concretes were prepared with cement, water and ballast and in a few cases additives as follows (weight %; w/c = water/cement ratio):
```

```
Standard Portland cement (SPB)
32 % Standard Portland, Slite
```

- 16 % Water, w/c = 0.5
- 52 % Quartz sand, Kebo, 0.1-0.25 mm

Standard Portland cement, French mixture (FPB)

- 62 % Portland cement, CPA 55
- 22 % Water, w/c = 0.36
- 15 % Quartz sand, Fontainbleau, <0.3 mm
- <0.5 % Thinning agent LL923

```
Sulphate resistant cement (SRB)
```

32 % Sulphate resistent cement, Slite

16 % Water, w/c = 0.5

52 % Quartz sand, Kebo, 0.1-0.25 mm

```
Blast furnace slag cement (MB)
```

- 32 % Slag cement, Slite
- 16 % Water, w/c = 0.5
- 52 % Quartz sand, Kebo, 0.1-0.25 mm

```
High alumina cement (ALB)
        Cement, Secar 80, Lafarge
32 %
        Water, w/c = 0.5
16 %
        Quartz sand, Kebo, 0.1-0.25 mm
52 %
Fly ash cement (FAB)
        Standard Portland cement, Slite
22 %
        Water, w/c = 0.5
16 %
10 %
        Fly ash
        Quartz sand, Kebo, 0.1-0.25 mm
52 %
Silica cement (SIB)
        Standard Portland cement, Slite
30 %
        Water, w/c = 0.32
12 %
        Silica fume, Kema Nobel AB, Ljungaverk
 8 %
        Naphtalene
1.2 %
        Quartz sand, Kebo, 0.1-0.25 mm
49 %
```

Some old concrete samples were also available for this study:

- o Concrete from inflow tunnel 1 in the hydro power station at Porjus, Sweden (PB). The tunnel has been in operation for about 65 years.
- o Concrete from inflow tunnel G1 in the Oliden hydro power station at Trollhättan, Sweden (TB). The tunnel has been in operation for about 74 years.

The original composition of these concretes, including the choice of ballast material, is not available.

2.3. Pore water composition

Pore waters were obtained from the cement pastes of Table 1, as well as from one of the old concrete samples (Porjus) by applying a high pressure to a cylindrical sample (diameter 45 mm, height 80 mm). By this method 4-10 ml of pore water was obtained at each pressing. All cement samples were stored under water 4-10 months prior to the pore water analyses. A detailed description of the recovery of pore water as well as of the chemical analyses, is given in ref. 5.

	SPP	FPP	SRP	MP	AL P	FAP ^a	SIP ^a
Ca0	63.4	60.3	65.1	47.5	18.2	46.6	50.7
SiO ₂	20.6	25.8	22.9	28.5	-	29.2	35.7
A1203	4.2	6.8	2.3	7.8	80.5	10.6	3.4
Fe_2^{0}	2.1	2.6	3.6	1.4	-	3.7	1.7
Mg0	3.4	1.5	3.4	6.9	-	3.1	3.4
к ₂ 0	1.1	0.25	-	1.1	-	1.4	0.9
Na ₂ 0	0.2	-	-	0.6	-	2.5	2.6
s0 ₃	3.2	3.0	2.7	4.3	-	2.5	2.6
C1	-	-	-	-	-	trace	0.01
Zn0	-	-	-	-	-	-	0.07

Table 1. Chemical composition of the cement pastes (in weight %)

^a See Table 2 for the composition of the solid additive

Table 2.	Composition of	solid	additives	to	the	fly	ash	and	silica	cements
	(in weight %)									

	Fly ash	Silica fume
CaO	7.3	0.07
SiO ₂	49.2	96
A1203	25.4	0.23
$Fe_2^{0_3}$	7.2	0.08
MgŐ	2.48	0.13
к ₂ 0	2.12	0.37
Na ₂ 0	0.40	0.20
so ₃	0.90	-

The chemical composition of the pore waters of SPP, FPP, SRP, MP, ALP, FAP, and SIP is given in Table 3. The data for the pore water of Porjus concrete is shown in Table 4 ($\underline{6}$).

Four artificial pore waters, PW1, PW2, PW3, and PW4 were made for the sorption studies, Table 5.

PW1 is representative of pore waters from aged Standard Portland cements (SPP, FPP, MP, FAP and also largely PB).

PW2 corresponds roughly to the pore waters of sulphate resistant cement (SRP) as well as the silica cement (SIP), although these cement types have quite different compositions.

PW3 is representative of the high alumina cement (ALP).

PW4 could represent pore water from a Standard Portland cement which has not been stored under water (see ref. 4).

2.4. Organic agents

Various organics may be present in the concrete in a waste repository with various origin:

- Additives to the cement, e.g. naphtalene (in SIB), "Thinning agent LL923" (in FPB; composition unknown, but possibly a lignosulphonate product)
- Organics from the incorporated or encapsulated waste, e.g.
 decontamination agents (EDTA, citrate, oxalate etc.), solvent
 extraction reagents or degradation products (organic phosphates
 and amines), radiolysis products (simple carboxylic acids ?) etc.

The presence of organic complexing agents may have a significant effect on the sorption and mobility of radionuclides in the concrete matrix.

	SPP	FPP	SRP	MP	ALP	FAP	SIP		
Age ^a	10	4	9	10	10	10	9		
w/c ^b	0.5	0.36	0.5	0.5	0.5	0.5	0.35		
Na	1500	1800	600	3200	4200	1600	300		
к	6300	5700	600	6000	100	7500	700		
Ca	90	20	470	50	< 1	15	130		
Mg	0.2	0.1	0.2	0.1	0.06	0.15	0.1		
AI	< 5	30	< 5	5	2800	15	< 5		
Si	< 6	6	< 6	< 6	< 6	< 6	< 6		
Fe	0.5	0.5	0.5	0.5	0.9	0.7	0.5		
Anions ^C	(<300)	(>2000)	(0)	(<400)	(0)	(500-200)	(500-2000)		
Eh ^d	0.14	-0.20	0.084	-0.38	0.13	0.11	0.13		
pН	13.4	13.2	13.1	13.5	13.3	13.4	12.4		

Table 3. Data for the pore waters of fresh concrete samples (ion concentrations in mg/l)

Age of cement paste sample before pore water pressing and analysis, months
 b Vater (compart pation)

^D Water/cement ratio

- ^c Predominantly SO_4^{2-} ; estimated concentration ranges (assuming charge balances and an uncertainty of 0.05 in the pH-measurements). No other anions than OH⁻ and SO_4^{2-} would be expected in significant concentrations in the pore water (c.f. Figure 5). No sulphate analyses were reported in ref <u>5</u>.
- In V; a system in equilibrium with air would give a potential in the range (-0.1) - 0.2 V. In the presence of Fe(II)/Fe(III) a potential of -0.45 V or lower would be expected. Thus, the values for MP is representative of a Fe(II)/Fe(III)-buffered system. Only FPP of the other cement pastes exhibit reducing conditions, indicating the presence of Fe(II).

Table 4. Pore water composition in old concrete samples (Porjus) (ion concentrations in mg/l)

	a-1	a-2	b-1	b-2	
Na	1500	3650	260	100	
К	1530	5080	180	9 0	
Ca	92	33	570	480	
s0 ₄ ²⁻	640	740	250	120	
рН	12.9	>13	12.6	12.4	

Sample a from an 80 cm long drilling core; a-1 is taken ca 36 cm and a-2 65 cm from the water exposed concrete surface.

Sample b from a 65 cm long drilling core; b-1 is taken ca 35 cm and b-2 55 cm from the water exposed concrete surface.

Table 5. Artificial pore water composition

	PW1		PW2		PW3		PW4	
	mg/l	mМ	mg/l	mМ	mg/1	mΜ	mg/l	mМ
Na	1600	70	460	20	4100	180	7000	304
к	6300	160	63 0	16	120	3	12000	307
Ca	40	1	3 20	8			10	0.25
Al					2700	100	27	2.8
so ²⁻							400	4.2
s04 si02							15	0.26
рH	<1	3.4	<12	2.7	<1	3.3	1	3.2

Pore water-concrete combinations:

PW1: SPB, FPB, MB, FAB, PB, TB; PW2: SRB, SIB; PW3: ALB; PW4: FPB, MB, MP

3. EXPERIMENTAL

The sorption of radionuclides on concrete was studied in distribution experiments using a batch technique (see e.g. ref. $\underline{7}$).

3.1. Radionuclides

The following radionuclides were used in the distribution measurements (initial concentrations given):

Activities were measured using a NaI well-type scintillation counter (gamma) or by liquid scintillation technique (alfa).

3.2. Sorption measurements

The concrete samples, which were stored under water for 12-16 months prior to the experiments, were crushed and sieved in nitrogen atmosphere, and a size fraction of 0.090-0.125 mm was collected. A weighed portion of the selected size fraction was washed and preequilibrated with the corresponding artificial pore water (c.f. Table 5) for a minimum of 1 week. The water was discharged, and fresh pore water of known volume was added for a second preequilibration step of minimum 2 weeks after which a small volume of a radionuclide stock solution was added. Samples of the aqueous phase were withdrawn after various contact times (1 d - 3 months for most of the systems) and pH was measured. The distribution coefficient, K_d, was determined according to

$$K_{d} = (c_{o} - c)V/cm \quad (m^{3}/kg)$$
⁽¹⁾

where c = concentration in the aqueous phase $(mo1/m^3)$ c₀ = initial concentration in the aqueous phase $(mo1/m^3)$ V = volume of aqueous phase (m^3) m = mass of solid phase (kg).

Organics (tributyl phosphate, TBP, or ethanol amine) were added to the water in a few systems (FPR) to simulate the effect of complexing organics in the concrete (e.g. from reprocessing waste).

Also a series of measurements were performed with different aqueous phases and the same cement phase (FPB; PW1, PW4 or saturated $Ca(OH)_2$ -solution).

The experimental procedures and conditions etc. are summarized in Table 6.

Table 6. Experimental procedure and conditions in the sorption studies

Solid phase	 Crushed concrete: SPB, FPB, SRB, MB, ALB, FAB, SIB, PB-I, PB-II, TB, MP Minimum age 12 months Size fraction: 0.090-0.125 mm
Water phase	 Artificial pore waters, PW1-PW4 (Table 5) Additives: 2% TBP or 2% ethanol amine (weight % of solid) for a series of FPB-systems Saturated Ca(OH)₂-solution for a series of FPB-systems
Experimental conditions etc.	 Solid/liquid ratio: 0.90 g/45.0 ml Phase separation: Centrifugation, 17000 rpm, 30 min Temperature: 25+1 °C Atmosphere: Free from CO₂ (glove box) Contact times: (6 h), 1 d, 6 d, 1 week, 6 weeks, 3 months, (6 months)

4. RESULTS

The observed distribution coefficients vs the contact times are illustrated in Figure 1a-f (various concretes with corresponding pore water phases) and in Figure 2a-e (FPB and MB; various water phases and organic additives).

The distribution coefficients after long contact time (100 d) are summarized in Table 7.

Concrete	Pore			Ele				
	water	I	Cs	Th	U	Np	Pu	Am
SPB	PW1	-0.9+0.1	-3 <u>+</u> 0.2 ^a		0.3 <u>+</u> 0.2	0.6 <u>+</u> 0.5	0.1 <u>+</u> 0.2	0.9 <u>+</u> 0.1
FPB	PW1	-1.0 <u>+</u> 0.1	-3 <u>+</u> 0.1		0.2 <u>+</u> 0.2	0.7 <u>+</u> 0.3	0.1 <u>+</u> 0.2	0.9 <u>+</u> 0.3
FPB	PW4			0.7 <u>+</u> 0.1	-0.6 <u>+</u> 0.1	0.7 <u>+</u> 0.2	0.7 <u>+</u> 0.1	1.6 <u>+</u> 0.2
FPB	PW4 ^b			0.6 <u>+</u> 0.2	-0.6 <u>+</u> 0.1	0.7 <u>+</u> 0.2	0.8 <u>+</u> 0.1	1.6 <u>+</u> 0.1
FPB	PW4 ^C			0.6 <u>+</u> 0.2	-0.7 <u>+</u> 0.1	0.7 <u>+</u> 0.2	0.6 <u>+</u> 0.2	1.2 <u>+</u> 0.2
FPB	Ca(OH) ₂			0.8 <u>+</u> 0.2	0.7 <u>+</u> 0.2	1.0 <u>+</u> 0.2	1.1 <u>+</u> 0.2	1.4 <u>+</u> 0.2
SRB	PW2	-0.8 <u>+</u> 0.1	-3 <u>+</u> 0.3		0.4 <u>+</u> 0.3	0.8 <u>+</u> 0.5	0.7 <u>+</u> 0.2	1.0 <u>+</u> 0.3
MB	PW1	-2.5+0.2	-2.9 <u>+</u> 0.1		0.2 <u>+</u> 0.2	0.8 <u>+</u> 0.2	0.1 <u>+</u> 0.2	1.4 <u>+</u> 0.3
MB	PW4			0.5 <u>+</u> 0.2	-1.0 <u>+</u> 0.2	0.5 <u>+</u> 0.1	0.6 <u>+</u> 0.2	1.3 <u>+</u> 0.3
MP	PW4			0.6 <u>+</u> 0.2	-0.6 <u>+</u> 0.1	0.7 <u>+</u> 0.2	0.7 <u>+</u> 0.1	1.4 <u>+</u> 0.3
FAB	PW1	-1.4+0.1	-2.9 <u>+</u> 0.2		0.2 <u>+</u> 0.2	1.0 <u>+</u> 0.2	0.1 <u>+</u> 0.2	1.4+0.4
ALB	PW3		-2.9+0.2		-0.4 <u>+</u> 0.2	0.3 <u>+</u> 0.4	0.2 <u>+</u> 0.2	0.8 <u>+</u> 0.2
SIB	PW2	-1.8+0.1	-2.3+0.2		0.8+0.3	0.7 <u>+</u> 0.5	1.0 <u>+</u> 0.3	1.2 <u>+</u> 0.4
PB-I	PW1	-1.6+0.1	-2.9+0.2		0.2+0.2	1.4 <u>+</u> 0.5	0.3 <u>+</u> 0.1	1.0 <u>+</u> 0.3
PB-II	PW1	-	-2.4+0.1		-0.2 <u>+</u> 0.2	0.6 <u>+</u> 0.1	0.3 <u>+</u> 0.1	1.3 <u>+</u> 0.4
ГВ	PW1	-1.5 <u>+</u> 0.1	-2.6 <u>+</u> 0.1		0.1 <u>+</u> 0.2	1.5 <u>+</u> 0.5	0.4 <u>+</u> 0.3	0.4 <u>+</u> 0.2

Table 7. Distribution coefficients (log K_d , m^3/kg) after long time (100 d).

^a Above -2.4 in one batch; see Fig. 1b

^b With TBP

^C With ethanol amine

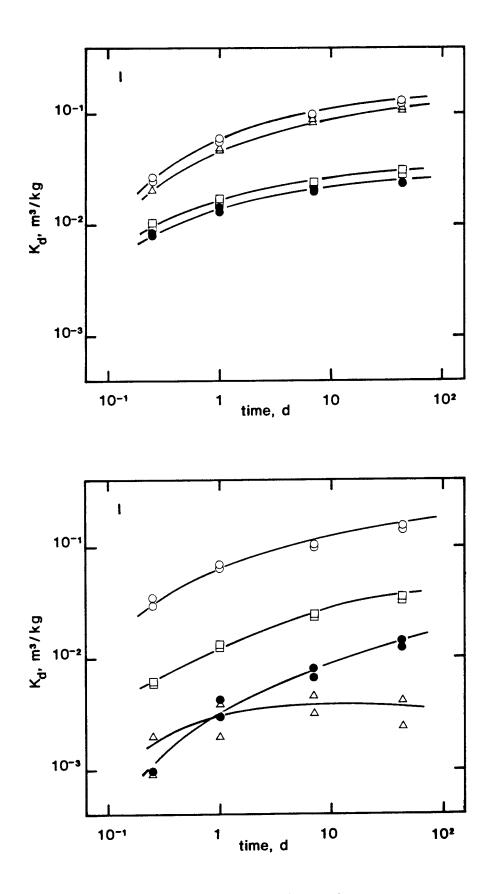
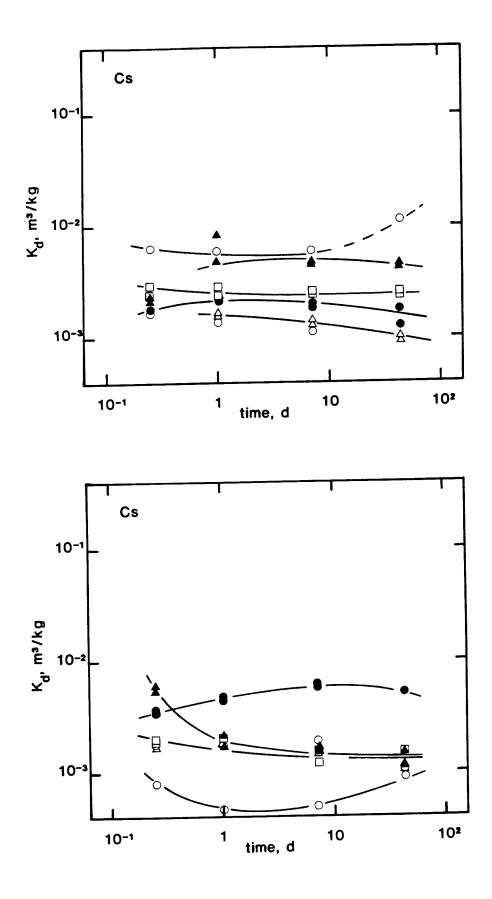


Figure 1. The distribution coefficient (K_d) vs time

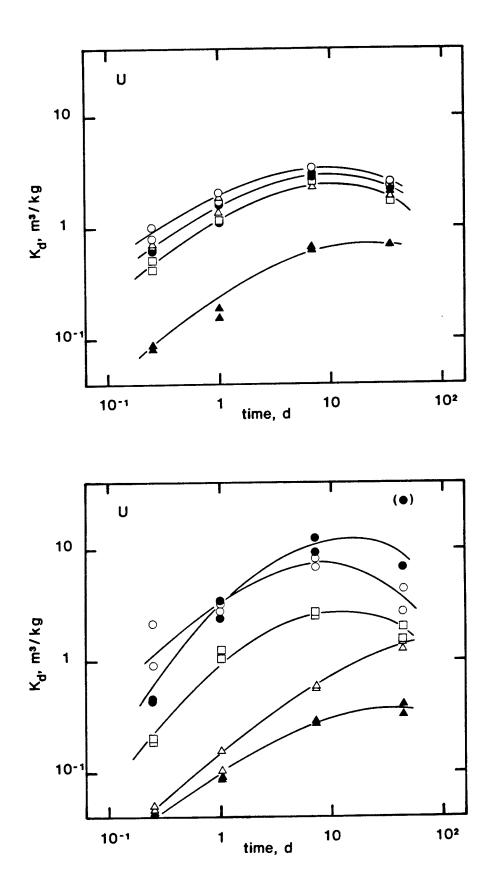
a. Iodine

○ SPB, \triangle FPB, \Box TB, \bigcirc PB-I, ▲ PB-II (top figure) ○ SRB, \triangle MB, \Box FAB, \bigcirc SIB, ▲ ALB (bottom figure) PW1-PW3 according to Table 5



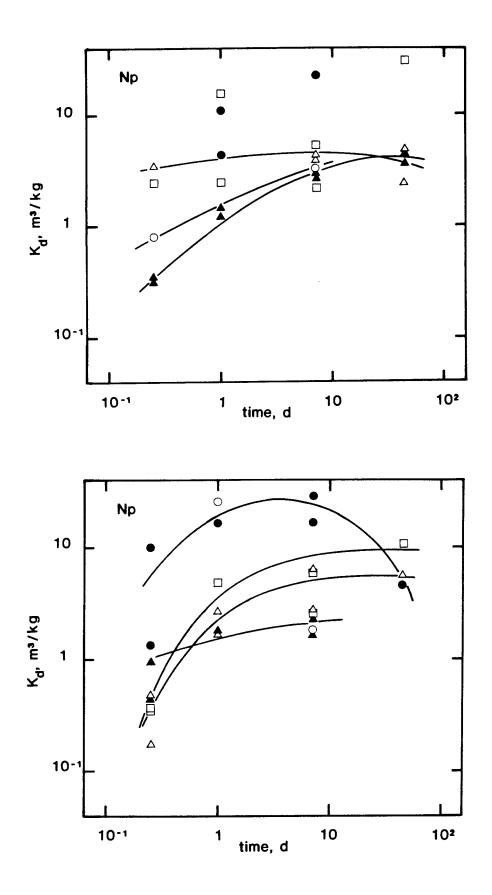
b. Cesium

○ SPB, \triangle FPB, \Box TB, \bigcirc PB-I, ▲ PB-II (top figure) ○ SRB, \triangle MB, \Box FAB, \bigcirc SIB, ▲ ALB (bottom figure) PW1-PW3 according to Table 5



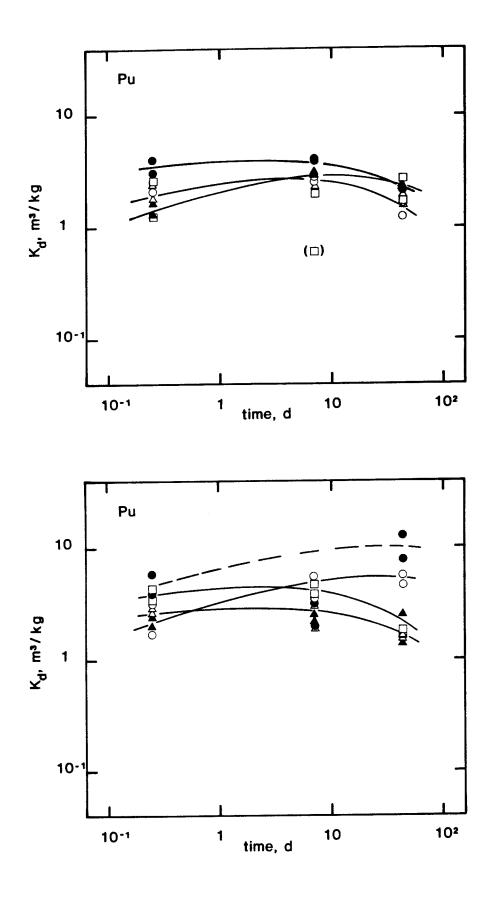
c. Uranium

○ SPB, \triangle FPB, \Box TB, \bigcirc PB-I, ▲ PB-II (top figure) ○ SRB, \triangle MB, \Box FAB, \bigcirc SIB, ▲ ALB (bottom figure) PW1-PW3 according to Table 5



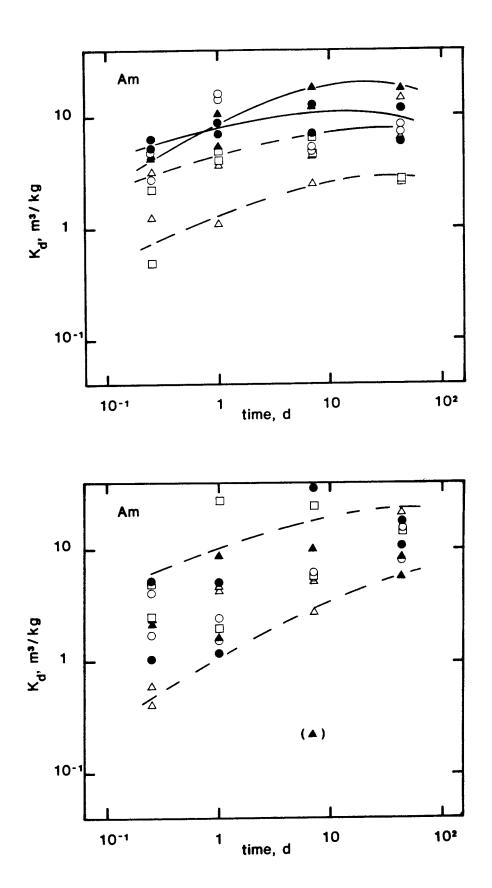
d. Neptunium

○ SPB, \triangle FPB, \Box TB, \bigcirc PB-I, ▲ PB-II (top figure) ○ SRB, \triangle MB, \Box FAB, \bigcirc SIB, ▲ ALB (bottom figure) PW1-PW3 according to Table 5



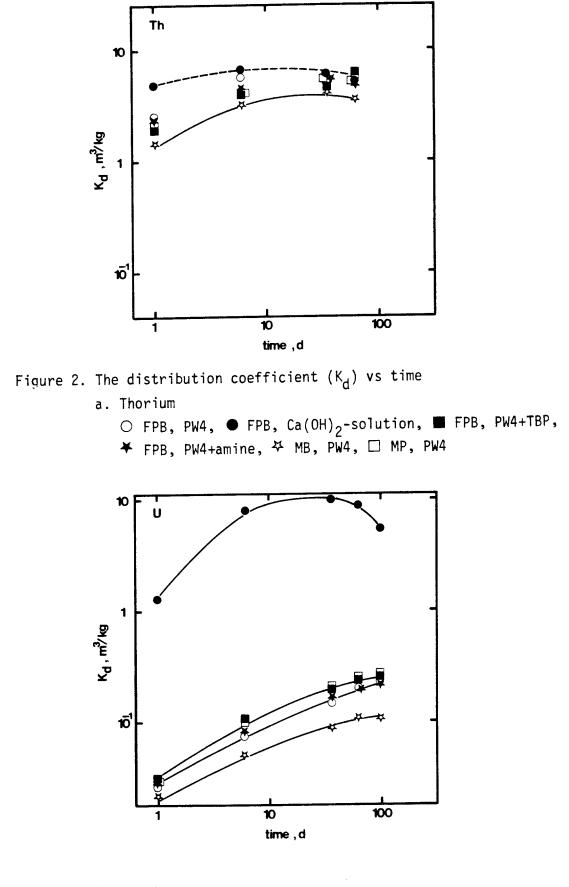
e. Plutonium

○ SPB, △ FPB, □ TB, ● PB-I, ▲ PB-II (top figure) ○ SRB, △ MB, □ FAB, ● SIB, ▲ ALB (bottom figure) PW1-PW3 according to Table 5



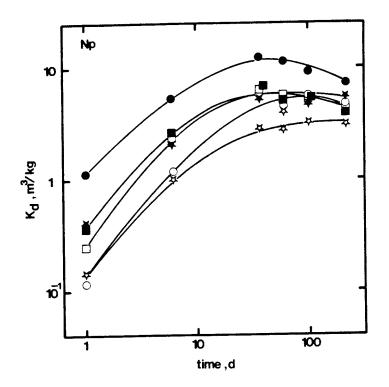
f. Americium

○ SPB, \triangle FPB, \Box TB, \bigcirc PB-I, ▲ PB-II (top figure) ○ SRB, \triangle MB, \Box FAB, \bigcirc SIB, ▲ ALB (bottom figure) PW1-PW3 according to Table 5



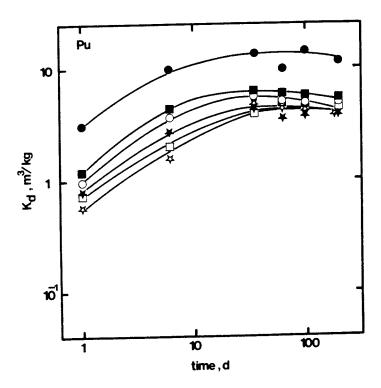
b. Uranium

○ FPB, PW4, ● FPB, Ca(OH)₂-solution, ■ FPB, PW4+TBP,
 ¥ FPB, PW4+amine, 举 MB, PW4, □ MP, PW4



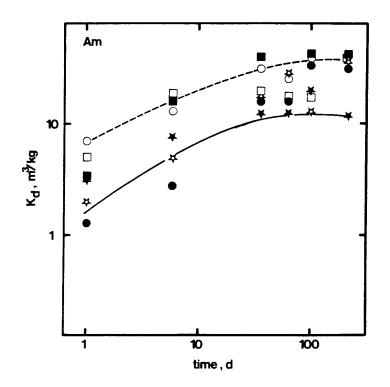
c. Neptunium

○ FPB, PW4, ● FPB, Ca(OH)₂-solution, ■ FPB, PW4+TBP, ▼ FPB, PW4+amine, 작 MB, PW4, □ MP, PW4



d. Plutonium

○ FPB, PW4, ● FPB, Ca(OH)₂-solution, ■ FPB, PW4+TBP, ▼ FPB, PW4+amine, 작 MB, PW4, □ MP, PW4



e. Americium

○ FPB, PW4, ● FPB, Ca(OH)₂-solution, ■ FPB, PW4+TBP,
 苯 FPB, PW4+amine, 苯 MB, PW4, □ MP, PW4

ŧ,

5. DISCUSSION AND CONCLUSIONS

5.1. Processes in the concrete

The range of distribution coefficients for the elements and concrete systems of this study are illustrated in Figure 3.

As previously observed $(\underline{4})$, the sorption of the non-hydrolyzed cation Cs^+ is minor in most concrete systems. This would be expected, since cation exchange is the dominating sorption mechanism for a monovalent cation in most systems $(\underline{7})$. This would not favour the uptake of trace amounts of Cs^+ in a pore water system of high salinity and on a sorbent (cement) of low exchange capacity. The variations observed between e.g. different Standard Portland concretes and the old concrete samples may be attributed to the sorptive properties of the ballast materials.

Tri- and tetravalent actinides like Am(III) and Th(IV) are strongly sorbed on all the concretes. For thorium, the dominating species in solution is expected to be $Th(OH)_4$, at the high pH of the pore water, since higher hydrolysis products (e.g. $Th(OH)_5$) probably do not exist (8).

Thorium would be close to or possibly exceed the solubility product under the present conditions, considering the low solubility of $Th(OH)_4(s)-ThO_2(s)$. For americium, the hydrolysis products $Am(OH)_3$ - $Am(OH)_4$ would dominate, considering the low carbonate concentration of the pore water. The total concentration is well below the solubility product of $Am(OH)_3(s)$. A similar very strong sorption of tri- and tetravalent hydrolyzed actinides is observed in geologic systems at lower pH (9,10).

For the higher oxidation states, represented by Np(V) and U(VI), the sorption is considerably stronger in the concrete-pore water system than observed in most groundwater-rock environments (<u>9,10</u>) (by 1-2 orders of magnitude in terms of distribution coefficients). This can reflect the dominance of hydrolysis products like Np0₂OH (and possibly Np0₂(OH)₂⁻?) for neptunium and U0₂(OH)₂-U0₂(OH)₃⁻ for uranium (<u>11</u>).

The formation of highly charged anionic complexes would be of minor importance considering the low total carbonate concentration in the pore water. A formation of polynuclear uranium species such as $(UO_2)_2(OH)_2^{2+}$ and $(UO_2)_3(OH)_5^{+}$ at high uranium concentration would still lead to a predominance of highly sorbing species.

A family of fairly ill-defined "uranates" may exist at high pH, such as $U_2 O_7^{2-}$ or UO_3^{-} (under reducing conditions) (<u>12</u>). These species would form sparingly soluble complexes with monovalent cations, which could be of importance in a pore water environment.

Plutonium, which is tetra- or pentavalent under oxic groundwater conditions, exhibit a sorption behaviour similar to that of Th(IV), however with lower distribution coefficient values in certain systems (c.f. Figure 2a and d). Possibly a partial oxidation to the hexavalent state would be feasible in an oxic cement pore water environment, as illustrated by the Eh/pH-diagram of Figure 4 (<u>13</u>).

The substantial sorption of iodine in the concrete systems is higher than expected, considering the minor sorption on most geologic materials in groundwater systems (14). The predominant iodine species is I⁻ in natural waters, and it would be expected to dominate also at higher pH in aerated waters if the redox potential can be described by Eh = 0.8-0.06 pH (8,12). However, if the slope of the pH-dependence is slightly lower than 0.06 and/or if the potential determining H_2O_2 -production is increased at high pH, the I⁻/IO₃⁻-potential defined by Eh = 1.09-0.06 pH may be exceeded in a pore water environment. An enhanced apparent iodine sorption could than be feasible due to solubility limitations at the high calcium concentration of the pore water.

The differences in sorption between the various types of concrete used in the present study were usually minor with a few exceptions:

- o The aged concretes were better sorbents than fresh ones for cesium, probably reflecting the properties of the ballast.
- o The sorption of iodine was lower in the slag cement (MB) than in the other concretes, possibly reflecting the somewhat lower redox potential in this system.

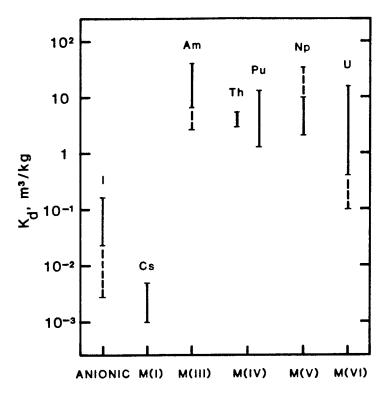


Figure 3. Ranges of observed distribution coefficients ($\rm K_{d})$ for the various concrete systems.

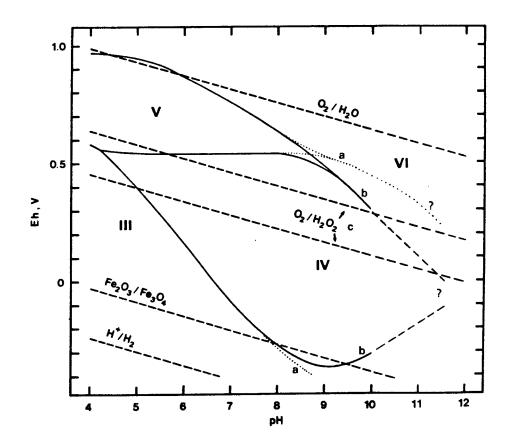


Figure 4. Eh/pH-diagram for plutonium in a groundwater-cement pore water system.

- a): System free from CO_3^{2-} .
- b): Open system (CO₂ from the air). c): Probable Eh-range in aerated systems $(\underline{13})$.

- o The high alumina concrete (ALB) gave a slightly lower sorption than the other concretes for neptunium and uranium for unknown reasons.
- Some significant effects due to the pore water composition were noticable (see below).

For most of the systems the distribution coefficients increased with time, reaching a fairly constant level after several months. Exceptions were cesium (fairly constant with time) as well as uranium, plutonium and in some systems neptunium. The general increase of the sorption with time could be due to diffusion into the cement matrix. The decrease with time for uranium and neptunium may indicate changes of the cement phase or slow speciation changes of unknown nature. Also the slight decrease in pH with time could contribute to the enhanced sorption in some systems (c.f. Table 8 and discussion below). Carbonatization should not be important since the experiments were performed in controlled atmosphere. For plutonium a slow oxidation to the hexavalent state, leading to a slightly decreased sorption, could be a possible explanation.

For the actinides in their higher oxidation states (U, Pu and in some systems Np) as well as for iodine the sorption tended to decrease with increasing pH. This could (for the actinides) reflect a speciation change with an increased average negative charge of the species with increasing pH. An increase in pore water salinity (changing from PW1 to PW4 in the French Standard Portland System, FPP), gave a reduced sorption in the uranium system but not in the other actinide systems.

The presence of TBP or ethanol amine had no significant effect on the sorption properties of any of the actinides. These organics are, however, too weak complexing agents to significantly influence the speciation in solution, and no pronounced effects would be expected. The effects of strong complexing organics on the sorption behaviour of particularly the actindes still remains to be studied (using e.g. DTPA or EDTA as complexing agent).

Concrete	e Pore Element								
	water ^a	Ι	Cs	Th	U	Np	Pu	Am	
SPB	13.4	13.2	13.1		13.4	13.4	13.1	13.4	
FPB	13.4	12.8	12.9		13.3	13.3		13.2	
FPB	13.2			13.5	13.9	13.6	13.6	13.2	
FРВ ^Ь	13.2			13.5	13.8	13.3	13.6	13.4	
FPB ^C	13.2			13.5	13.8	13.2	13.6	13.1	
FPB ^d	12.5			11.6	12.2	12.0	11.7	11.4	
SRB	12.7	12.5	12.5		12.8	12.9	12.6	12.8	
MB	13.4	13.2	13.1		13.4	13.4	13.2	13.4	
MB	13.2			13.4	13.6	13.2	13.5	13.2	
MP	13.2			13.4	13.6	13.2	13.5	13.1	
FAB	13.4	13.2	13.1		13.3	13.4	13.1	13.3	
ALB	13.3	11.2 ^e	10.8 ^e		12.9	12.9	12.7	12.9	
SIB	12.7	12.1	12.1		12.5	12.6	12.3	12.6	
PB-I	13.4	13.0	13.0		13.3	13.3	13.0	13.3	
PB-II	13.4	13.0	13.0		13.3	13.2	13.0	13.2	
ТВ	13.4	13.0	13.0		13.3	13.3	13.0	13.3	

Table 8. Changes of pH after long time (100 d)

^a Initial pH of the artificial pore water

^b With TBP

^C With ethanol amine

d Ca(OH)₂

.

^e Possibly incorrect measurements? There is no obvious chemical or experimental reason why the pore waters of the I- and Cs-systems should have a lower pH than the pore waters of the actinide systems

5.2. Processes in the concrete-groundwater interphase

The concentration ranges for the dominating an- and cations of cement pore waters and groundwaters from crystalline rocks are illustrated in Figure 5. Drastic changes in Na, K, SO_4^{2-} and CO_3^{2-} -concentrations would be expected, as well as in pH. A precipitation of $CaCO_3(s)$ on the concrete surface in contact with the groundwater must be expected. This calcite layer may affect the dissolution rate of the cement matrix (dissolution of Ca-silicates and diffusion of Ca²⁺), but can not otherwise be expected to serve as a barrier for the transport of trace element through the interphase.

For cesium a drastically enhanced sorption must be expected in the groundwater system due to

- o lower salinity
- o higher exchange capacity of the solid phases.

For actinides in the trivalent state (Am), another solubility limiting phase may be formed $(\text{Am}_2(\text{CO}_3)_3(s) \text{ or a mixed Am-CO}_3-\text{OH-phase in the groundwater instead of Am(OH)}_3(s), 8,15)$. The total solubility will be somewhat lower in the low pH-range and significant fraction of anionic Am-carbonates will be found. This may lead to a slight decrease of the sorption at high pH (above 10) but would have only minor effects at lower pH.

For tetravalent actinides (Th) no major effects due to the changes in the water chemistry will be expected when going from the cement pore water to the groundwater system.

For actinides in the pentavalent state (Np) and particularly the hexavalent state (U) the presence of substantial carbonate concentrations in the groundwater will have a large and drastic influence both on chemical speciation and sorption properties. Solubility limiting phases are likely to be species of a type $Na_xAnO_2(CO_3)_y(s)$, leading to much higher maximum solubilities than for a carbonate free system. Dominating species in solution will be of the type $AnO_2(CO_3)_x$, where x = 1-3. A decrease of the distribution coefficient by orders of magnitude could be expected when the actinides go from the concrete to the bedrock system.

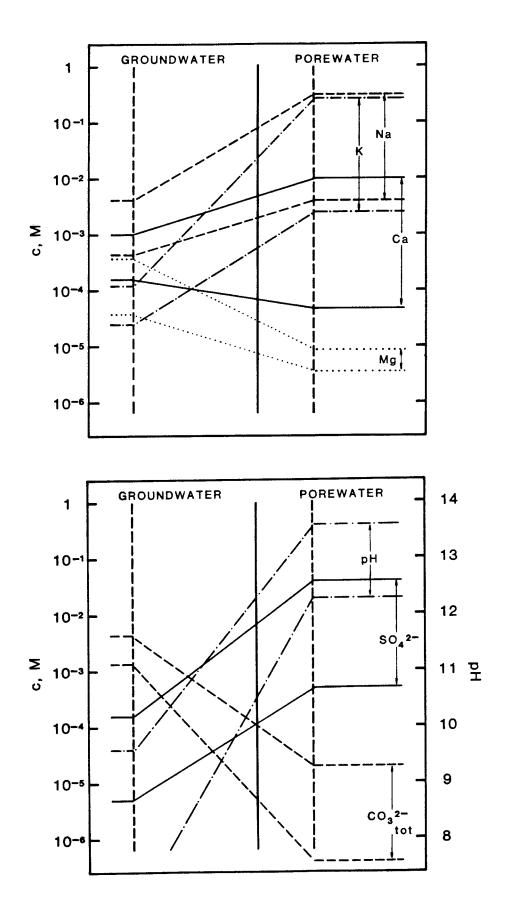


Figure 5. Concentration ranges for the dominating an- and cations in cement pore waters and groundwaters from crystalline rock.

For plutonium the effect of carbonate would be less than for uranium and neptunium, since the higher oxidation states (V or VI) would not prevail in neutral groundwater under non-oxic conditions.

Thus, for the system concrete/pore water - bedrock/groundwater the maximum solubility is expected to be lower and the sorption on the solid phase larger in the concrete for penta- and hexavalent actinides, while the differences between concrete and bedrock would be less significant for the tri- and tetravalent states.

Direct measurements of trace element diffusion in concrete (for Cs, Am and Pu) as well as studies of the release of particulates from a water exposed concrete surface and radionuclide sorption on these particles are in progress.

6. ACKNOWLEDGEMENTS

The help with selection of the various concrete types by A. Grudemo, L. Rombén and V. Lehtinen, Swedish Cement and Concrete Research Institute, Stockholm, assistance with pore water pressing and analysis by O. Gjørv, Cement and Concrete Research Institute, University of Trondheim, as well as experimental help by W. Johansson and M. Bengtsson are gratefully acknowledged. Parts of the pore water analyses were performed at the Department of Analytical and Marine Chemistry, University of Göteborg (B. Magnusson). The French Standard Portland cement was provided by H. Forsström and the old concrete samples from Porjus and Trollhättan by A. Bergström, SKB/KBS, Stockholm.

7. REFERENCES

- N. Rydell, C. Thegerström and M. Cederström, "ALMA A Study of a Repository for Low and Medium Level Waste in a Rock Cavern", Underground Disposal of Radiactive Waste, Vol. I., IAEA, Vienna 1980, p. 193.
- "SFR A Central Repository for the Swedish Reactor Waste. Excerpts from the Preliminary Safety Report", SKBF/KBS, Svensk Kärnbränsleförsörjning AB, Stockholm 1982.

- S. G. Bergström, G. Fagerlund and L. Rombén, "Evaluation of Properties and Function of Concrete in Connection with Final Storage of Nuclear Fuel Waste in Rock", KBS TR 12, Kärnbränslesäkerhet, Stockholm 1978 (in Swedish).
- 4. K. Andersson, B. Torstenfelt and B. Allard, "Sorption and Diffusion Studies of Cs and I in Concrete", KBS TR 83-13, Svensk Kärnbränsleförsörjning AB, Stockholm 1983.
- 5. K. Andersson, B. Allard, M. Bengtsson and B. Magnusson, "Chemical Composition of Cement Pore Waters", Cement and Concrete Research, in press.
- 6a. O.E. Gjørv and J. Havdahl, "Porevannsanalyser av betongborrkaerner", FCB Rapport SSTF65 F82027, Forskningsinst. for Sement og Betong ved NTH, Trondheim 1982 (in Norwegian).
- b. O.E. Gjørv, "Porevannsanalyser av Porjusbetong", BML Rapport BML 82.304, Inst. for Bygningsmateriallaere, NTH, Trondheim 1982 (in Norwegian).
- B. Torstenfelt, K. Andersson and B. Allard, "Sorption of Strontium and Cesium on Rocks and Minerals", Chem. Geol. <u>36</u> (1982) 123-137.
- B. Allard, U. Olofsson and B. Torstenfelt, "Environmental Actinide Chemistry", Inorg. Chim. Acta <u>94</u> (1984) 205-221.
- 9. B. Allard, "The Sorption of Actindies in Granitic Rock", KBS TR 82-21, Svensk Kärnbränsleförsörjning AB, Stockholm 1982.
- 10. B. Allard, U. Olofsson, B. Torstenfelt and H. Kipatsi, "Sorption of Actinides in Well-defined Oxidation States", KBS TR 83-61, Svensk Kärnbränsleförsörjning AB, Stockholm 1983.
- 11. B. Allard, H. Kipatsi and J.O. Liljenzin, "Expected Species of Uranium, Neptunium and Plutonium in Neutral Aqueous Solutions", J. Inorg. Nucl. Chem. <u>42</u> (1980) 1015-1027.

- 12. J. Paquette and R.J. Lemire, "A Description of the Chemistry of Aqueous Solutions of Uranium and Plutonium to 200⁰C Using PotentialpH Diagrams", Nucl. Sci. Eng. <u>79</u> (1981) 26-48.
- 13. G.R. Choppin and B. Allard, "The Complexes of Actinides with Naturally Occurring Compounds", in C. Keller, A. Freeman and J. Landers (Eds.), Handbook of the Actinides, North Holland Publ. Comp., Amsterdam 1984, in press.
- 14. B. Allard, B. Torstenfelt, K. Andersson and J. Rydberg, "Possible Retention of Iodine in the Ground", in C.J. Northrup (Ed.), Scientific Basis for Nuclear Waste Management. Vol. 2, Plenum Publ. Corp., New York 1981, p. 677-680.
- 15. B. Allard, "Solubilities of Actinides in Neutral or Basic Solutions", in N.M. Edelstein (Ed.), Actinides in Perspective, Pergamon Press, New York 1982, p. 553-580.

List of KBS's Technical Reports

1977-78

TR 121 KBS Technical Reports 1 – 120.

Summaries. Stockholm, May 1979.

1979

TR 79-28

The KBS Annual Report 1979.

KBS Technical Reports 79-01 – 79-27. Summaries. Stockholm, March 1980.

1980

TR 80-26

The KBS Annual Report 1980.

KBS Technical Reports 80-01 – 80-25. Summaries. Stockholm, March 1981.

1981

TR 81–17

The KBS Annual Report 1981.

KBS Technical Reports 81-01 – 81-16. Summaries. Stockholm, April 1982.

1982 TR 82–28

The KBS Annual Report 1982. KBS Technical Reports 82-01 – 82-27.

1983

TR 83–77 The KBS Annual Report 1983. KBS Technical Reports 83-01–83-76 Summaries. Stockholm, June 1984.

1984

TR 84–01 Radionuclide transport in a single fissure A laboratory study of Am, Np and Tc Trygve E Eriksen

Royal Institute of Technology Stockholm, Sweden 1984-01-20

TR 84-02

Radiolysis of concrete

Hilbert Christensen Studsvik Energiteknik AB, Nyköping, Sweden Erling Bjergbakke Risö National Laboratory, Roskilde, Denmark 1984-03-16

TR 84-03

Effect of β -radiolysis on the products from α -radiolysis of ground water Hilbert Christensen

Studsvik Energiteknik AB, Nyköping, Sweden Erling Bjergbakke Risö National Laboratory Roskilde, Denmark 1984-07-10

TR 84---04

Analysis of some laboratory tracer runs in natural fissures Luis Moreno

Ivars Neretnieks The Royal Institute of Technology Department of Chemical Engineering Trygve Eriksen The Royal Institute of Technology Department of Nuclear Chemistry Stockholm, Sweden 1984-03-15

TR 84-05

Diffusion in clay—Experimental techniques and theoretical models Trygve Eriksen

Royal Institute of Technology, Stockholm Arvid Jacobsson University of Luleå, Luleå Sweden 1984-06-28

TR 84-06

Uranium series disequilibrium studies of drillcore Km3 from the Kamlunge test-site, northem Sweden John AT Smellie Swedish Geological Luleå, Sweden 1984-03-30

TR 84-07

Study of strontium and cesium migration in fractured crystalline rock Erik Gustafsson Carl-Erik Klockars Swedish Geological Co Uppsala, Sweden 1984-09-28

TR 84-08

Fracture fillings in the gabbro massif of Taavinunnanen, northern Sweden

Sven Åke Larson Geological Survey of Sweden Eva-Lena Tullborg Swedish Geological Company Göteborg August 1984

TR 84-09

Comparative study of geological, hydrological and geophysical borehole investigations

Kurt-Åke Magnusson Oscar Duran Swedish Geological Company Uppsala September 1984

TR 84-10

Geochemical simulation of the evolution of granitic rocks and clay minerals submitted to a temperature increase in the vicinity of a repository for spent nuclear fuel

Bertrand Fritz Marie Kam Yves Tardy Université Louis Pasteur de Strasbourg Institut de Géologie Strasbourg, France July 1984

TR 84-11

Smectite alteration

Proceedings of a Workshop Convened at The Shoreham Hotel, Washington, D.C., December 8—9, 1983 Compiled by Duwayne M Anderson Texas A&M University November 1984

TR 84-12

Formation of nitric and organic acids by the irradiation of ground water in a spent fuel repository

Hilbert Christensen Studsvik Energiteknik AB Nyköping, Sweden 1984-07-13

TR 84-13

The corrosion of zircaloy 2 in anaerobic synthetic cement pore solution

Carolyn Hansson The Danish Corrosion Centre Glostrup, Denmark December 1984

TR 84-14

Treatment of zircaloy cladding hulls by isostatic processing

Ragnar Tegman Martin Burström ASEA-CERAMA AB Robertsfors, Sweden December 1984